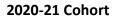
Employer Survey Responses- In aggregate

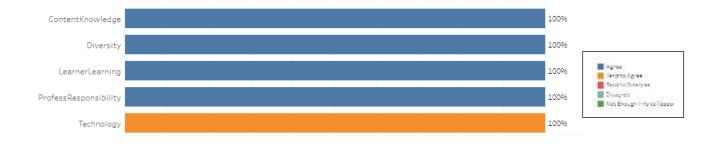
Data Collected 1 time annually: 2018, 2019, 2021, 2022

NOTE: Each year of the survey data collected targets the completer cohort from the year prior. Thus, data collected in 2021-2022 Annual Report Cycle focuses on completers from 2020-21. The employers are surveyed after ONE YEAR of employment.

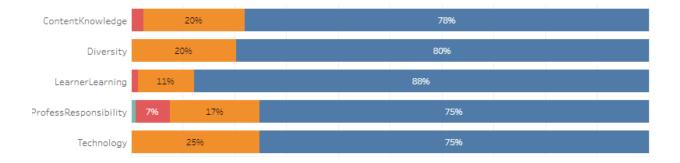
COMPLETER COHORT YEAR	EMPLOYER SURVEY ADMINISTRATION DATE	
		NUMBER OF RESPONDENTS
2022-23	Summer 2024	TBD
2021-22	Summer 2023	3
2020-21	Summer 2022	14
2019-20	Summer 2021	11
2018-19	Summer 2020	6
2017-18	Summer 2019	11

ADVANCED PROGRAMS by Criteria Category

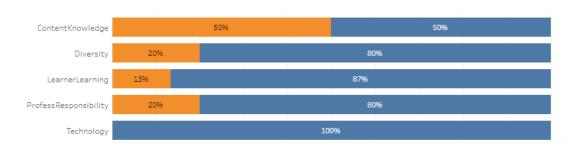




All Cohorts Combined



INITIAL PROGRAMS (2020-21 completers evaluated) by Criteria Category



2020-21 Cohort

All Cohorts Combined

